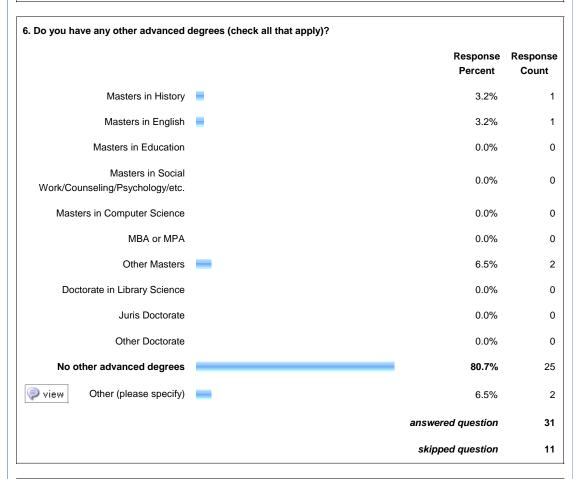
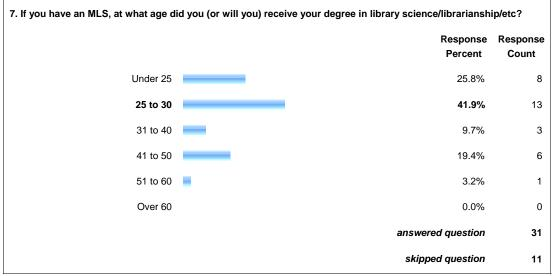
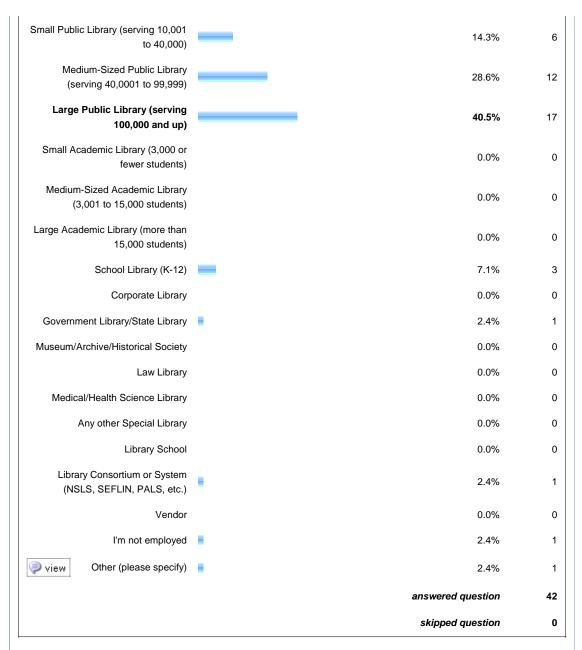


answered question	42
skipped question	0



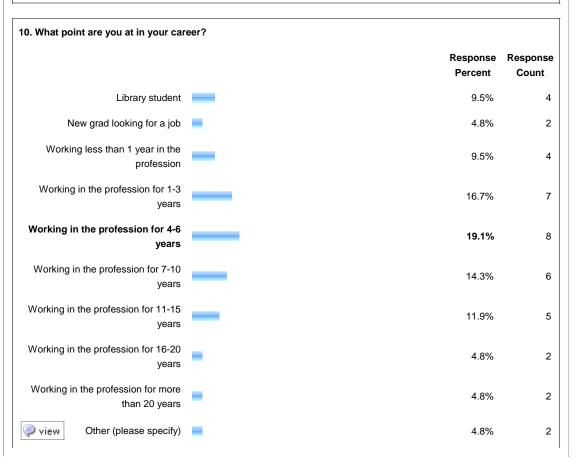


8. What sort of setting do you work in?				
	Response Percent	Response Count		
Very Small Public Library (serving 10,000 or fewer)	0.0%	0		

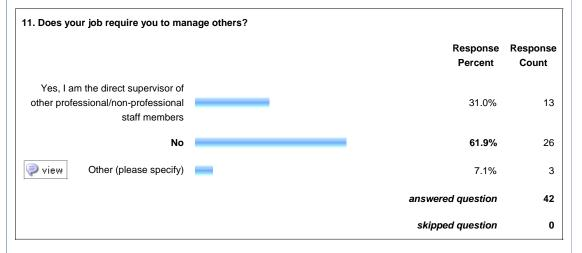


9. What best describes the sort of work you do? Please choose the one that best describes what you do most often in your job. If none come close to fitting, please choose other and list your job title. Response Response Percent Count General Public Services 0.0% 0 Reference 0.0% 0 Instruction 0.0% 0 Outreach 0.0% 0 Subject Liaison 0.0% 0 **Youth Services** 100.0% 42 Access Services 0.0% 0 Circulation 0.0% 0 Information Delivery/ILL 0.0% 0

	skipped question	0
	answered question	42
Other (please specify)	0.0%	0
Unemployed	0.0%	0
Professor	0.0%	0
Consultant	0.0%	0
Member Services	0.0%	0
Solo Librarian	0.0%	0
Administrator	0.0%	0
Archivist/Records Manager	0.0%	0
Instructional Technologies/Emerging Technologies	0.0%	0
Computer Programming	0.0%	0
Electronic Resources	0.0%	0
Systems/IT	0.0%	0
Web Development	0.0%	0
Distance Learning	0.0%	0
Acquisitions/Collection Development	0.0%	0
Cataloging	0.0%	0
General Tech Services	0.0%	0

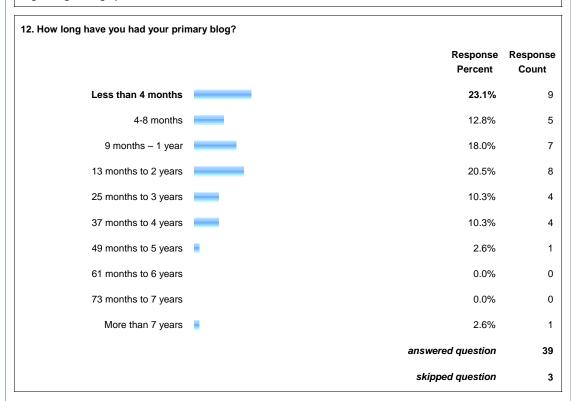


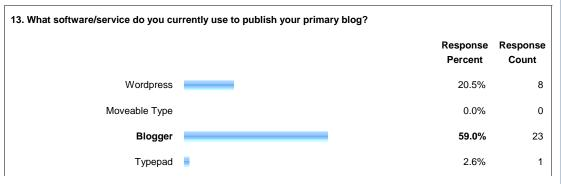





Show this Page Only

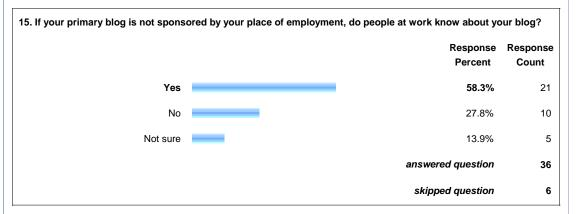
## Page: Blog Demographics

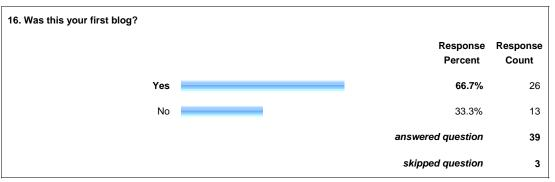




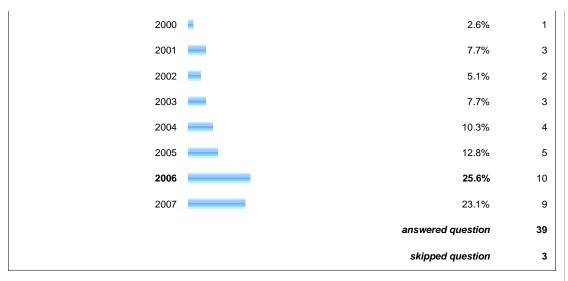


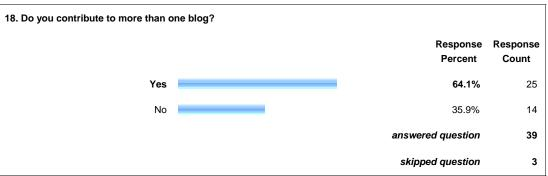


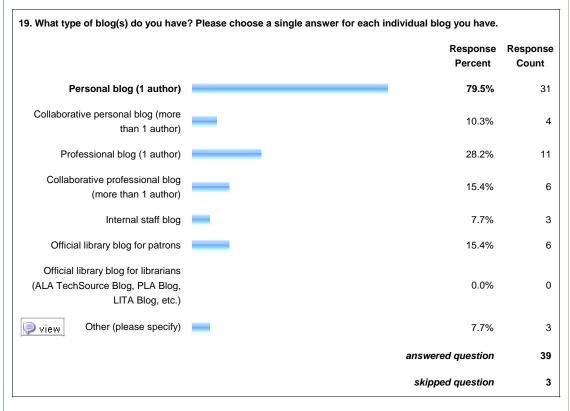




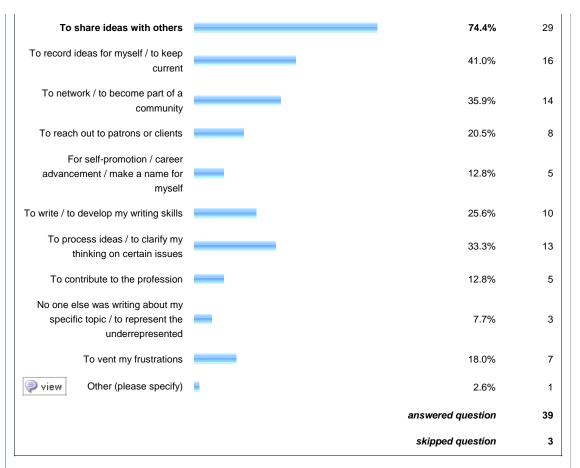


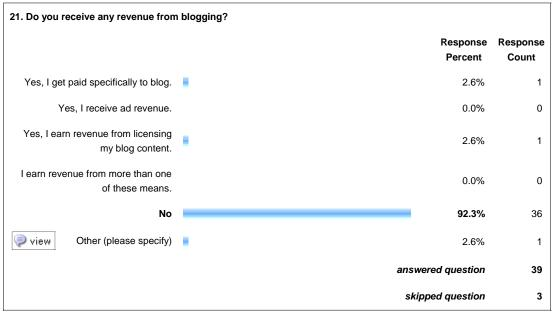




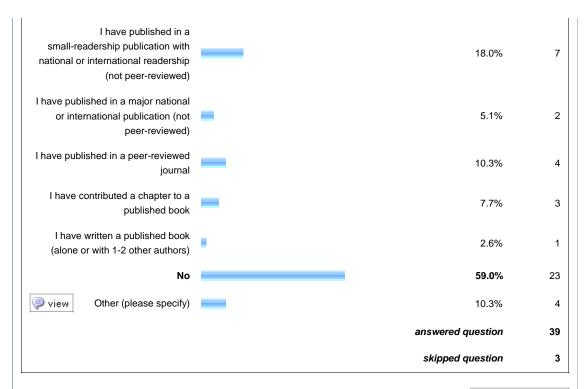


20. Please choose the top three reasons why you blog.		
	Response Percent	Response Count



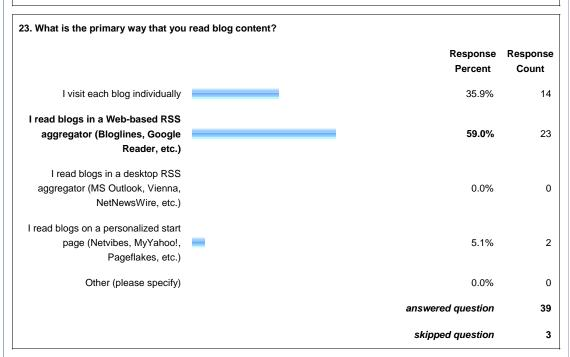


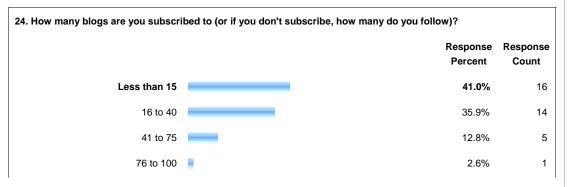
22. In addition to publishing content on your blog, do you publish in the professional literature? (Choose all that apply)				
	Response Percent	Response Count		
I have published in a local or state publication (not peer-reviewed)	12.8%	5		





Show this Page Only

## Page: Attitudes and Behaviors









26. How would you rate yourself on the following qualities?								
	Definitely	Pretty-much	Somewhat	Barely	Not at all	N/A	Rating Average	Response Count
Open to change	69.2% (27)	15.4% (6)	15.4% (6)	0.0%	0.0%	0.0%	1.46	39
Tech-savvy	15.4% (6)	61.5% (24)	23.1% (9)	0.0%	0.0%	0.0%	2.08	39
A leader in innovation at my place of work	17.9% (7)	51.3% (20)	28.2% (11)	0.0%	0.0%	2.6%	2.11	39
Happy at my job	33.3% (13)	33.3% (13)	23.1% (9)	5.1% (2)	2.6%	2.6%	2.08	39
					ans	39		
					s	3		

<u>Terms of Use</u> <u>Privacy Statement</u> <u>Opt Out/Opt In</u> <u>Contact Us</u>

Copyright ©1999-2007 SurveyMonkey.com. All Rights Reserved.

No portion of this site may be copied without the express written consent of SurveyMonkey.com. 35